# Housing Move In, Dining, and Discoveries Orientation

New Student & Family Programs
Summer Webinar Series





## Today's Webinar

- New Student & Family Programs
   Overview
- Housing On-Campus & Move In Information
- Dining Information
- Discoveries Orientation Information
- Facilitated Q&A





## Welcome!

- Feel free to say hi and put where you are zooming from in the chat!
- Take the welcome poll
- Use the Q & A feature for questions.
- The chat is open for us to share links and for connections.
- Email <u>families@du.edu</u> with any follow up questions.



## Where to Find Slides and Recording:

 All webinar slides and recordings will be accessible on our <u>website</u> and in <u>DU Family</u> <u>Experience</u>

- Slides and Recording will be posted by end of day the following day from webinar
  - Today's slides/recording will be available
     Friday by 5pm MT



# New Student & Family Programs



New Student & Family Programs
UNIVERSITY OF DENVER





Amber Cardamone
Executive Director
New Student Experience &
Family Programs



Brie Jutte
Director
New Student & Family
Programs




Taylor Meneley
Assistant Director
for
Family Experience



Allie Tookmanian
Assistant Director
for
New Student Experience

Instagram

@uofdenvernsfp



## Office Overview

New Student and Family Programs (NSFP) is committed to the successful transition of new students and families into the University of Denver campus community and the ongoing support of student success.

#### Our Parent & Family Philosophy:

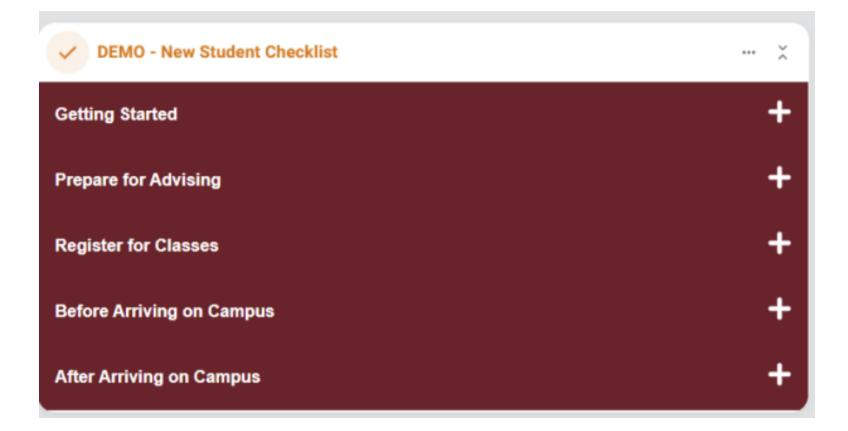
We view parents and families as partners in your student's education journey. We want to work together to support your student's success.





## Is there a checklist for my student? YES!

- New Student Checklist
  - Widget on their my.du.edu Dashboard (their DU Portal)
    - + icon will extend to share specific steps
  - Direct students to the websites and information on tasks
- New Student Communication
  - DUBound Newsletters
    - Emailed to student
    - Posted in DU Family Experience day after
  - Instagram page @uofdenvernsfp
    - Post critical updates, deadlines, and information







@uofdenvernsfp



### **New Student Summer Timeline**

Website Resource

Month	DU Bound Newsletter Send	Discoveries Summer Experience Online Content	Other Items of Note
May	May 6	Welcome & Transition to DU	NA
June	June 3	Academic Advising & Registration	Housing Application Closes June 14
July	July 1	Health, Safety, & Well- Being	Small Group Advising Session Course Registration First Ascent Registration Launches (July 1) Immunization Records Due (July 1)
August	August 5	Student Experience & Next Steps	Academic Accommodation Request deadline All Canvas Modules Completed (August 30)
September	Use DU Family Experience Portal for updates.	All modules and assignment must be completed before arrival to campus	Move In & Family Orientation September 3 Discoveries Orientation September 3-8 Accept or waive insurance (September 29th)



# Housing & Residential Education On-Campus & Move In Information



New Student & Family Programs
UNIVERSITY OF DENVER





Shana Alston
Assistant Vice Chancellor of
Housing & Residential
Education



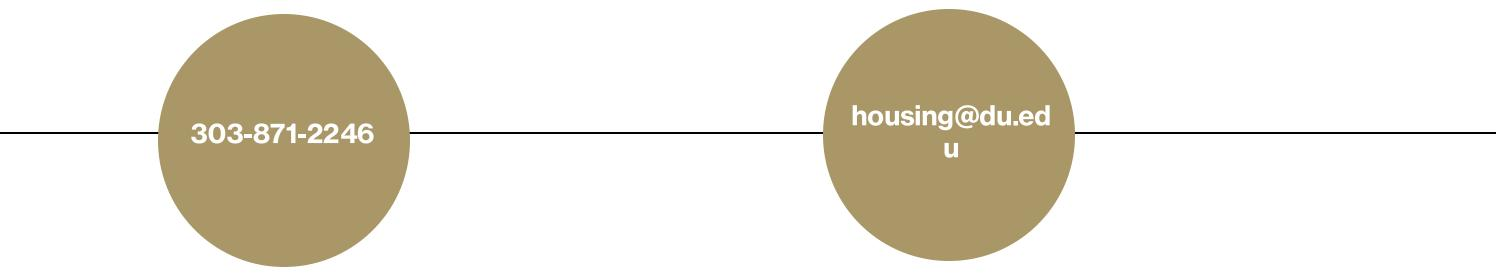
Jule Rich
Director of Residential
Operations



Dr. Detric Robinson
Director of Residential
Education

Instagram

@uofdenverhousing



### Who We Are, What We Do

#### **Our Team**

- 17 Professional Staff
- 7 Graduate Students
- More than 100 undergraduate student leaders & staff

#### **Housing Operations**

- Occupancy & Placements
- Residential Meal Plans
- Front Desk Operations

#### **Residential Education**


- On-Campus Student Experiences
- Resources, Support, and Guidance





## Get to know your RA!

- Every on-campus student is paired with an Resident Assistant (aka "RA")
- Peer leaders who build connections within our residential communities
- Get to know our students on a one-toone basis
- Plan social events and outings
- Share resources and provide guidance





## First Year Housing Assignment Notification

The First Year Assignment Notification will be sent to students' DU emails on Tuesday, July 30th before End of Day.

July 30th Email	August 6th Email
Directions to view room assignments	Detailed information about move-in
<ul> <li>Students will view their room</li> </ul>	day!
assignments in their Housing Portal not in the email.	<ul> <li>Additional information about move-in timeslots</li> </ul>
<ul> <li>Campus mailing address (active after 9/3)</li> </ul>	Return to campus protocol
<ul> <li>On-Campus parking information</li> </ul>	
<ul> <li>Meal plan information</li> </ul>	
<ul> <li>Information about requesting room changes</li> </ul>	



#### **Move In Time Slots**

We are an urban campus, there's not enough space for everyone to move in at the same time! To help with that:

- Students will select a time to move in between Thursday, August 8th <u>Student's must sign up for a move-in</u> time!
- Timeslot selection instructions will be including in the Housing Updates and Times Slots email to be supplied on Tuesday, August 6th.





## Early Arrival - Sponsored Programs

A few DU-sponsored programs have requested Early Arrival for their student populations.

So far, the following programs intend to have students move to campus during our Early Arrival Period:

- FLYTE/LEP
- PLP
- E-STEM
- Athletics
- FIRST@DU / SIB
- 4D Peer Mentors

All communication regarding Sponsored Early Arrival Programs will come from the Program Sponsor.

## Things to consider BEFORE you're on Campus:

- 1. <u>Upload a photo</u> for your DU ID Card in MyDU Portal
- Use your Housing Portal to <u>find out about room</u> <u>assignments and your roommate</u>
- 3. Reach out to your new roommate(s) and get to know them
  - 1. Plan with your roommate(s) what you will <u>bring to</u> <u>campus</u>
- 4. Learn more about <u>where you'll live</u>, including furniture, amenities, approximate room dimensions
- 5. Read the **Guide to Residence Living**





## Can we ship items to campus before we arrive? Unfortunately, no.

Due to limited resources for our front desks, we will be <u>unable to accept any mail or</u> <u>packages prior to Tuesday, September 3,</u> <u>2024</u>

#### What can we do instead?

- Buy when you arrive! NSFP will post local stores around Denver
- Ship after you move-in! Start with the basics and go from there



#### Second Year Parent Tip!

"You don't need as much as you think you do. Think about moving out all the items as much as you think about moving in. You can always send stuff later, if your student needs it."



## **Student Parking Permits**

#### Parking On Campus:

- Residential students are allowed to bring their cars and park on campus
- All student parking permit sales for the 2024 2025 academic year will begin on Monday, July 29, 2024, at 9:00am.
  - All lots are first come first serve basis
  - Preferred lot sold out? Join the waitlist
    - You may purchase another permit while you are on the waitlist to ensure you have a place to park.
- OAll permits can be purchased via the Parking website.



## Guide for Residence Living

We've created a guide for all on-campus residents! It includes important information to help navigate living on campus:

- Community Standards
- Safety & Security Resources
- Housing Processes
- RA Information
- Front Desk Information

**Read** our Guide to Residence Living!



## Packing List

Bedd	ling and	d Linens:
------	----------	-----------

- Sheets (TwinXL)
- Pillows + Pillowcases
- Comforter or Duvet
- Mattress Pad

#### Kitchen Supplies:

- Microwave-Safe Dishware
- Utensils (forks, knives, spoons)
- Snack Containers
   \*DU Provides mini-fridges for all first-year rooms

#### Bathroom Supplies:

- Towels (bath & hand towel)
- Shower Caddy
- Shower Shoes
- Toiletries

#### Clothing & Laundry:

- Hangers
- Laundry Bag or Hamper
- Laundry Detergent

#### **Room Decorations:**

- Posters or Wall Art
- Desk Lamp
- Rugs or Carpet
- Command Strips or Hooks

#### Consider Post Winter Break:

- Heavy winter jackets, boots, and bedding
  - Typical for one good snow storm before winter break, but a jacket and waterproof shoes work until postwinter break

#### Second Year Parent Tip:

"Bring more command hooks and strips than you think. They're the first to sellout near campus and you can return what you don't use once you're back home."

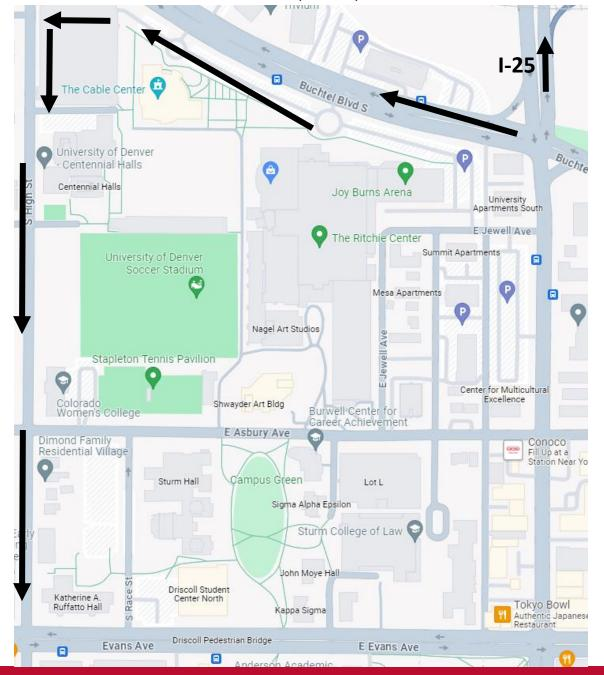


## Important Dates

Event	Date
24-25 AY Parking Permits Sales Open	Monday, July 29 <sup>th</sup>
First Year Assignment Notifications	Tuesday, July 30 <sup>th</sup>
Additional Move-In Information Shared	Tuesday, August 6 <sup>th</sup>
Timeslot Selection Window	Thursday, August, 8 <sup>th</sup> - Friday, August 9 <sup>th</sup>
Confirmation of Move-In Timeslot	Friday, August 30 <sup>th</sup>
Move-In Day :)	Tuesday, September 3 <sup>rd</sup>



DFRV (Pods A, B, and C)





#### Map Legend:

- 30 Minute Unloading Zone □
- Oversized Vehicle Unloading

#### Directions:

- Address to use for GPS: 2000 Buchtel Blvd S, Denver, CO 80210
  - For students moving into Dimond Family Residential Village Pods A, B, or C, you will utilize **Lot 103 & Lot C** for check-in. Please arrive via I-25 at University Blvd. (Exit 205). After taking the exit, drive down Buchtel Blvd. and enter at the Cable Center Entrance (2000 Buchtel Blvd. S., Denver, CO 80210). You will proceed straight onto High Street to unload on the street near Dimond. You could also make a left-hand turn at Asbury Avenue to park in **Lot T**. After unloading, move your vehicle to long-term parking in **Lot 108**, entered from Buchtel Boulevard. Every 15 minutes, a shuttle from Lot 108 will carry passengers to the main campus.

#### Check In Experience:

 Move In resources will be located in proximity to the building. Check in will be facilitated at the DFRV Front Desk.



DFRV (Pods D, E, and F)





#### Map Legend:

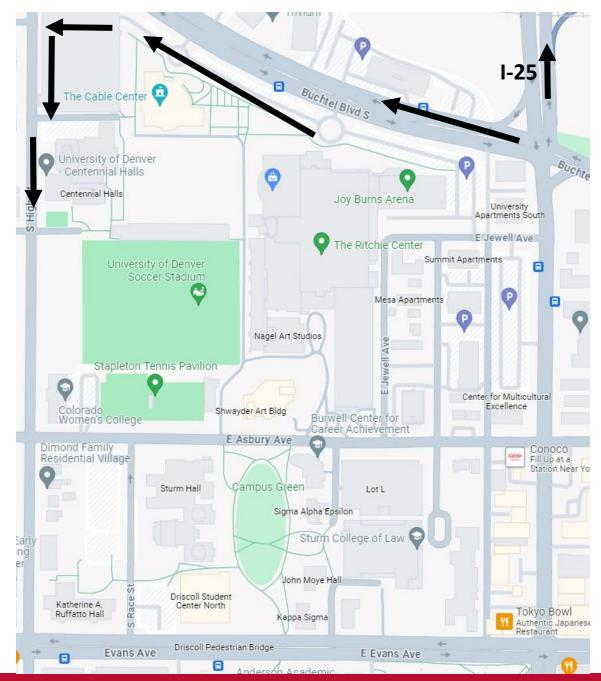
- 30 Minute Unloading Zone
- Oversized Vehicle Unloading

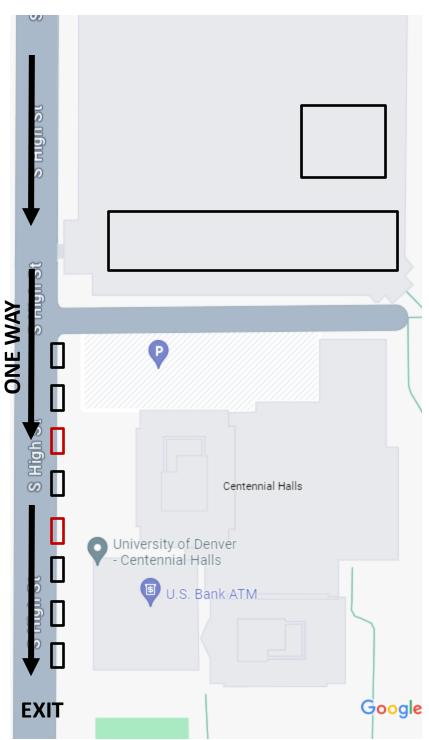
#### Directions:

- For students moving into Dimond Family Residential Village Pods D, E, or F, you will utilize Lot 316 & Lot T for check-in. Please arrive via I-25 at University Blvd. (Exit 205). After taking the exit, drive south on University Blvd. and turn right onto Evans Avenue. Proceed to 2055 E. Evans Ave., Denver, CO 80210, and make a right onto Race Street to unload. After unloading, move your vehicle to long-term parking in Lot 108, entered from Buchtel Boulevard. Every 15 minutes, a shuttle from Lot 108 will carry passengers to the main campus.
- Check In Experience:
- Move In resources will be located in proximity to the building. Check in will be facilitated at the DFRV Front Desk.



#### Centennial Halls





#### Map Legend:

- 30 Minute Unloading Zone □
- Oversized Vehicle Unloading

#### Directions:

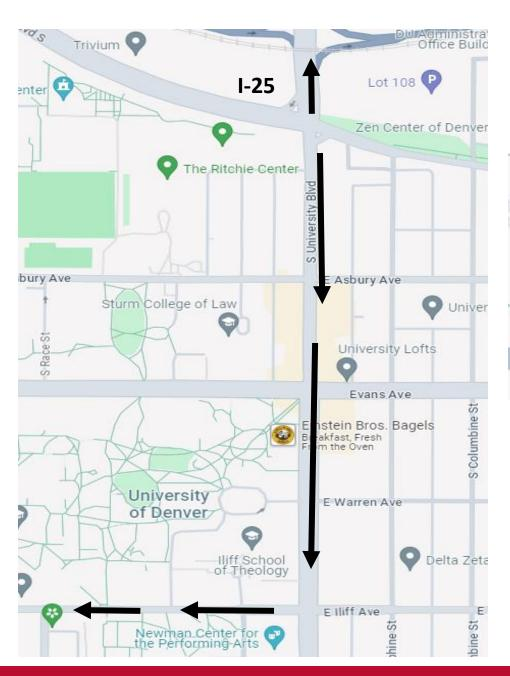
Address to use for GPS: 2000 Buchtel Blvd S, Denver, CO 80210
For students moving into Centennial Halls, you will utilize Lot 103 & Lot C for check-in. Please arrive via I-25 at University Blvd. (Exit 205). After taking the exit, drive down Buchtel Blvd. and enter at the Cable Center Entrance (2000 Buchtel Blvd. S., Denver, CO 80210). After unloading, please move your vehicle to long-term parking in Lot 108, which is entered from Buchtel Boulevard. Every 15 minutes, a shuttle from Lot 108 will carry passengers to the main campus.

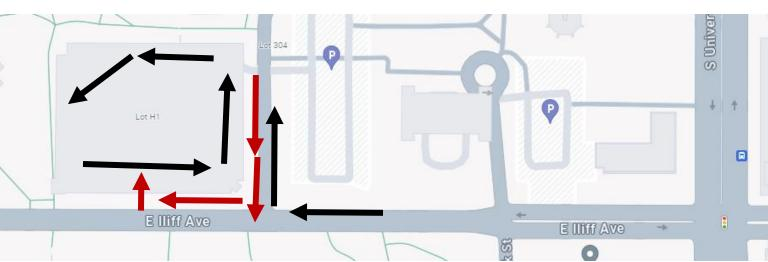
#### Check-In Experience:

 Move In resources will be located in proximity to the building. Check in will be facilitated at the Centennial Halls Front Desk.



#### Johnson-McFarlane Hall





Enter the upper deck to receive your temporary parking permit. The upper deck is allocated to overflow temporary unloading. Exit the upper deck and head to the lower deck, which is the designated temporary unloading zone.

#### Map Legend:

- 30 Minute Unloading Zone U
- Oversized Vehicle Unloading

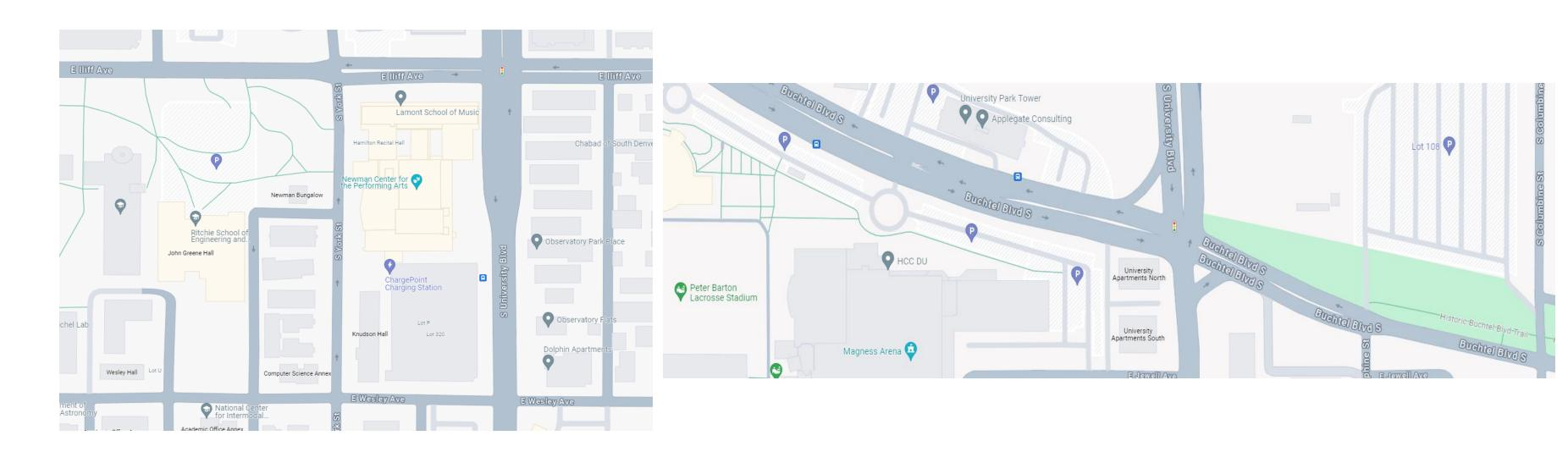
#### Directions:

 Address to use for GPS: 1901 E. Iliff Ave., Denver, CO 80210 For students moving into Johnson-McFarlane Halls, you will utilize Lot H1 & H2 (Lot 306S for accessible parking) for check-in. Please arrive via I-25 at University Blvd. (Exit 205). After taking the exit, head south on University Blvd and turn right onto E. Iliff Avenue. The H1 & H2 lots will be on the right-hand side of the street. After unloading, move your vehicle to **Lot P**, entered from Wesley Avenue.



#### **Long-Term Parking Options**

Lots 108 and P





Shuttle Service to Long Term Parking Locations

- Working to expand.
  - o More information will be accessible soon.



## Dining Information

Lisa Danser – General Manager DU Dining <u>lisa.danser@sodexo.com</u>

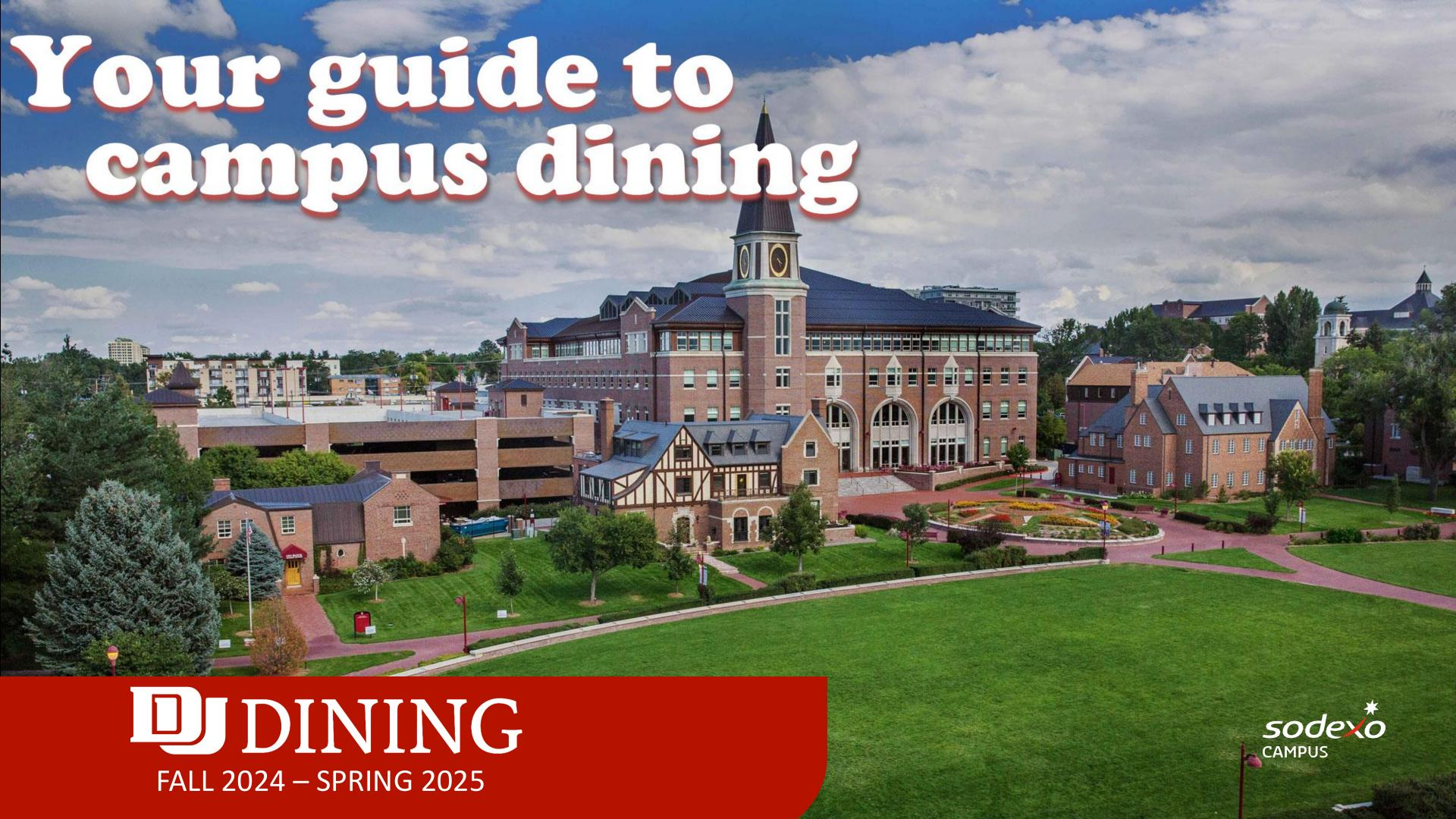
Tracy Williams – Executive Director DU Dining & Ritchie Center <u>Tracy.williams@sodexo.com</u>

> Gina Vega – Registered Dietitian DU Dining Gina.vega@sodexo.com

> Jayson Janovic – Executive Chef DU Dining Jayson.janovice@sodexo.com

Bailey Thompson -- Marketing Coordinator baliey.thompson@sodexo.com



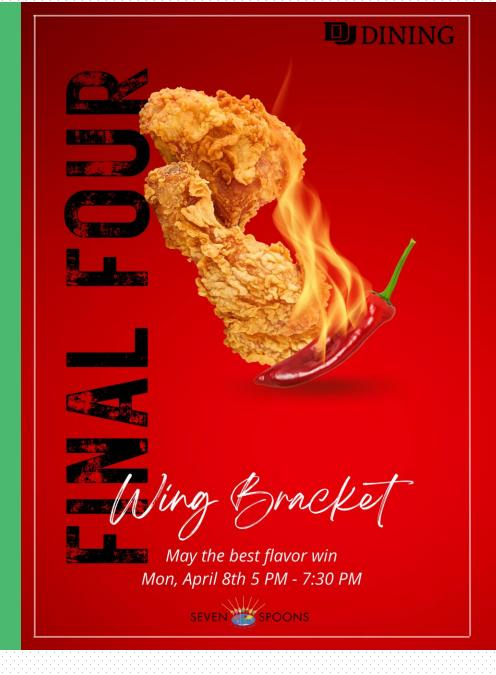


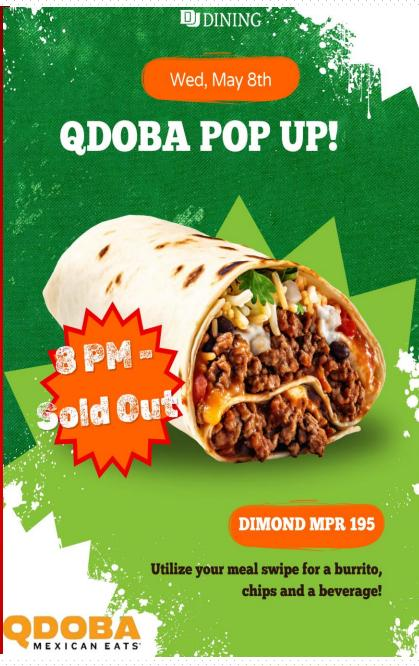
### Let's have some fun.

At DU Dining, food is the foundation for fun. Join us for weekly and monthly special events and promotions, like build-your-own dessert bars, restaurant style dining nights, and classic holiday feasts. We believe that relationships are strengthened around the table.













- Turkey bacon, waffles, toast & eggs different breakfast variations
- Varied selection of home-style meals and sides.
- Fresh, seasonal ingredients and includes a variety of vegetarian options



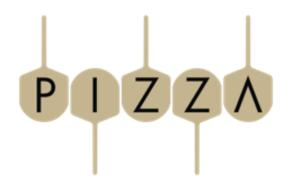
- Create your own omelet for breakfast!
- Choose from a variety of vegetables and proteins and customize your bowl with rice or noodles.
- Finish off your creation with one of our delicious sauces for the perfect combination of flavors



- Bagels, variety of shmear and jelly, Toast, Yogurt different breakfast variations
- Build your own deli sandwich during lunch
- Our rotating quarterly menu themes ensure a variety of flavors
- Carving station



All-beef patties, grilled chicken, vegetarian options and rotating specials, with a side of fries and more!



- Cheese and pepperoni pizzas are always available
- Regularly offer unique combinations like buffalo chicken, Hawaiian and vegetarian







Our salad bar features a vibrant and seasonal selection of fruits and vegetables, mixed greens, proteins, nuts and seeds, and delicious dressings

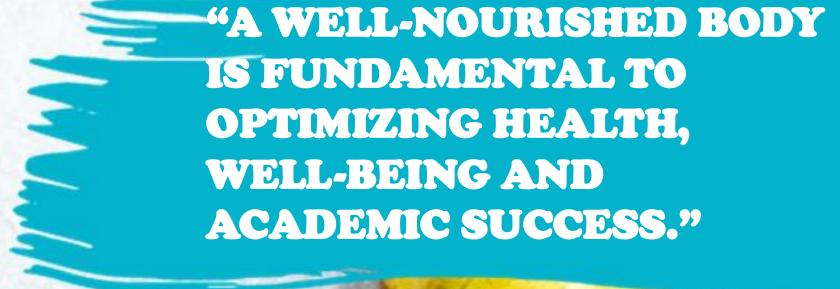


- Fresh and flavorful combinations of noodles, sauces and protein additions to create the perfect plate of pasta.
- Signature breadsticks!



Looking for support with special dietary needs, achieving your individual wellness goals, or fueling an active lifestyle? Gina Vega is here to help!

Contact: Gina.Vega@Sodexo.com



#### Food Allergy Accommodations for

#### PEACE OF MIND DINING

Food allergies continue to grow in prevalence among today's students, with an estimated 5.6 million youth under 18 having a food allergy. When these students arrive on campus, they need allergen-friendly dining options they can count on to keep them safe and bring value to their meal plan. Sodexo offers three tailored solutions, often used in combination, to serve safe and delicious dining options for peace of mind, every day.



- Allergen-free station
- Serves hot meals free from 3 core ingredients: milk, nuts, and gluten.
- Meals are prepared using designated equipment and small wares and dedicated servers provide meals at the station.



- A self-serve pantry where students can select items free of gluten, nuts, and/or dairy to augment their breakfast, lunch, or dinner
- Dedicated appliances like a toaster and microwave also reduce the risk of cross-contact when preparing meals.



## Seconds & OZZI Green Box Programs



- Choose to dine at one of our eight dining concepts
- Pay or swipe for your food at checkout and ask for a receipt
- Redeem your receipt at the same or a different station during the same visit
- Bring your ID for verification
- The Seconds Program cannot be used with the OZZI Gree Box Program


## How To Use the OZZI GREEN BOX PROGRAM

in the Rebecca Chopp Grand Central Market



- Choose to dine at one of our eight dining concepts
- Ask your server for a reusable OZZI container, give them your OZZI token in exchange for your meal
- Pay/Swipe for your food at checkout and enjoy your meal anywhere!
- Return your OZZI container! Go to an Ozzi machine, scan the barcode on the bottom & drop in your used container
- Press the button on the screen to dispense an OZZI token to use next time!







### First floor of Community Commons

- High-quality whole bean coffee
- Blended drinks, Teavana teas
- Variety of pastries and confection.



### Paniel's College of Business

- Freshly baked bagels & tasty schmears
- Hot or cold coffee, teas, frappes

### QDOBA MEXICAN EATS

### First floor of Community Commons

- NEW Fall 2024
- Authentic, hand-crafted Mexican dishes
- All flame-grilled for maximum flavor!



### **Fourth Story of Community Commons**

- Premier social gathering spot
- Signature cocktails, local beers, non-alcoholic beverages, and snacks
- Ultimate rooftop hangout experience.



### Can be found throughout campus

- Perfect solution for a delicious meal on the go!
- Food truck appears in various locations throughout the campus
- Menu changes seasonally





### Anderson Academic Commons

- Delicious fresh baked goods, coffee and teas
- Try our sushi, ramen, hot bowls or boba



### **Centennial & Nelson Hall**

- Powered by AiFi, contact-free shopping experience
- Scan the Everyday app upon entry and pickup your groceries, freshly
  prepared meals, and other items without having to wait in line or do
  a traditional checkout.



#### **Q** Centennial Towers & J-Mac

- NEW Fall 2024!
- Located in Centennial Towers and J-Mac will offer hot, grab and go food ready in less than 60 seconds!

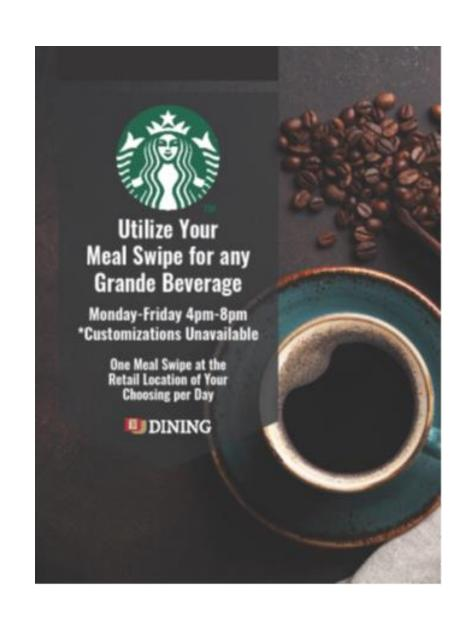
## Where to utilize retail meal swipes



Utilize one meal swipe per day at Qdoba, Starbucks, Einsteins and the Duggy

During select days & times

Valid for select items

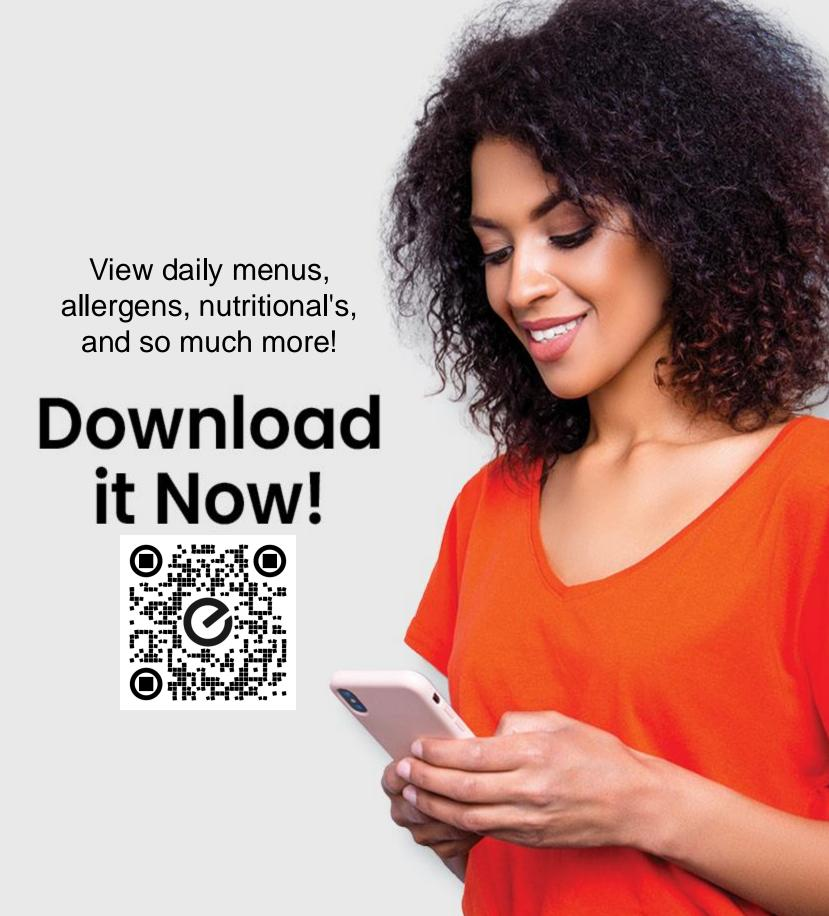














## Everyday is Extraordinary



Menus



Highlights



Quick Info C-Stores located in Centennial Halls and Nelson Hall

Gain access to our

Important to note, associate DU ID card on eaccount before using

everyday.sodexo.com





# Questions, comment s, concerns?

Text us directly and we'll get back to you ASAP!





# Discoveries Orientation Overview

Email: <u>Discoveries@du.edu</u> or

Orientation@du.edu

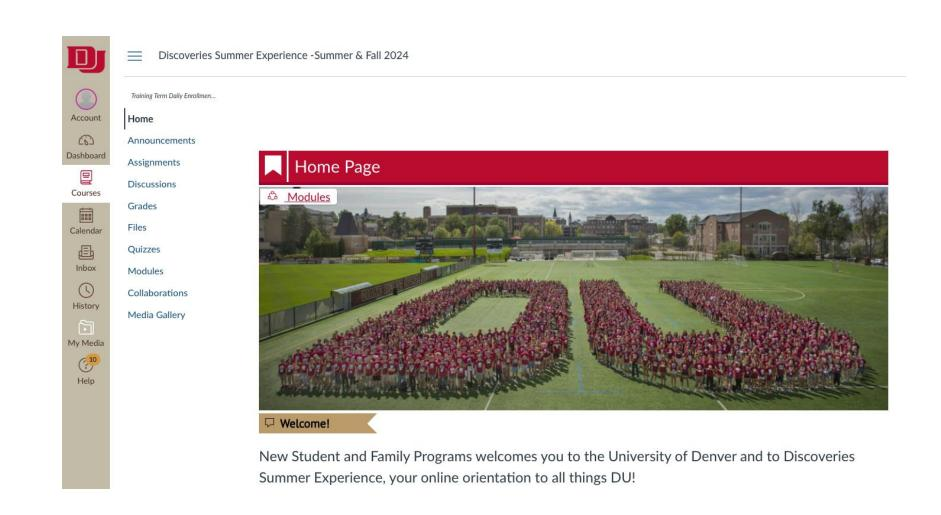
Phone: 303-871-6080



New Student & Family Programs
UNIVERSITY OF DENVER

## Discoveries Orientation Online

- August 30 Due Date:
  - Completion
     of REQUIRED Vector trainings in
     Module 3: Well-being and Stress
     Management
    - Trainings included in Module 3a Substance Use; 3b Respect & Consent; and 3c Identity & Community
- All located in Canvas Discoveries
   Summer Experience Summer &
   Fall 2024





Schedule found
 here: <a href="https://studentaffairs.du">https://studentaffairs.du</a>
 .edu/orientation/on-campus programs

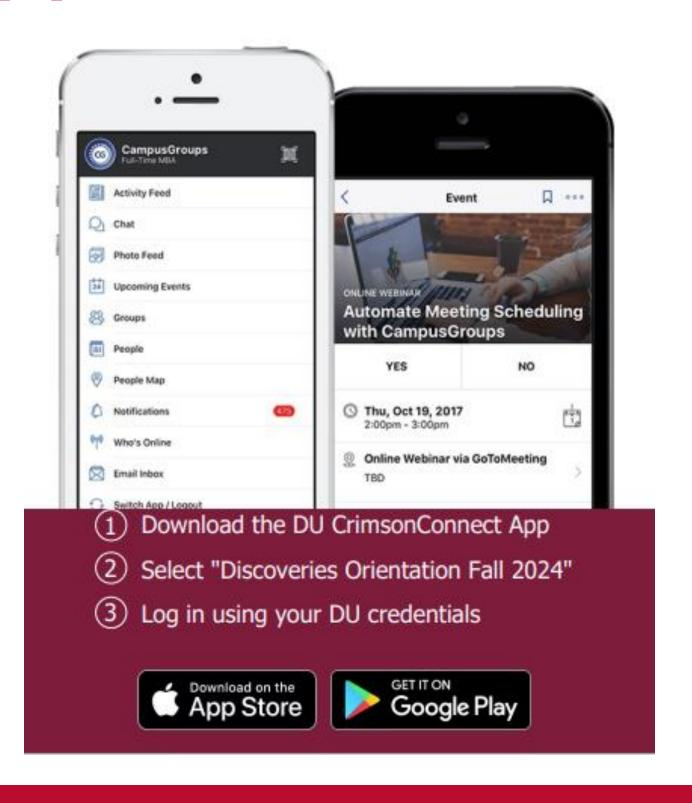




# **Discoveries Orientation App**

## App will launch August 6th, 2024!

- Tell your student to download the app
  - Families can too!
- View schedule and locations
- Access interactive campus map
- Communicate with 4D Peer Mentor







- Tuesday, September 3
  - Residence Hall Move In from 9am-2pm
  - Family Orientation 1pm-5pm
  - First Floor Meetings and Commuter Meetup
  - New Student Convocation & Family Farewell in Magness Arena 5pm-6pm
  - Crimson Cookout on the Campus Green for all 6pm-8pm
  - Discoveries After Dark





# Family Orientation Schedule



## **Tuesday, September 3rd**

- 9:00am-5:00pm: Welcome Lounge & Refreshments
  - Stop by to sign the Wish Wall!
- 9:00am-5:00pm: Parent & Family Orientation
  - Campus Tour (Various Times will list in app)
  - Educational Sessions (1-5pm)
    - Family Engagement & Involvement; Career &
       Student Employment; Dean of Student Support;
       Academic Success
  - Family Resource Fair (3-5pm)
- 5:00pm-6:00pm: New Student Convocation + Family Farewell
- 6:00pm-8:00pm: Crimson Cookout
- 6:30pm-8:00pm: Multicultural Student Inclusion and Belonging Reception
- 7:30pm-10:00pm: Discoveries After Dark

- Wednesday, September 4
  - Breakfast
  - FSEM & Transfer Group Time
  - Transfer Student Orientation
  - Discoveries Orientation Rotations
  - Lunch
  - DU Class Photo
  - Dinner
  - Discoveries After Dark







- Thursday, September 5
  - Breakfast
  - FSEM & Transfer Group Time
  - Transfer Student Orientation
  - Lunch
  - DU Resource Flash Talks
  - College Welcomes
  - Dinner
  - Discoveries After Dark



- Friday, September 6
  - Breakfast
  - FSEM & Transfer Destinations
  - Graduate Student Orientation
  - Lunch
  - First Ascent Trip (Sept. 6-8): Transfer, Exchange, & Graduate Students
  - Dinner
  - Discoveries After Dark





- Saturday, September 7
  - Discover Denver Day
  - Returning Student Move-In
  - Discoveries After Dark
- Sunday, September 8
  - Student Organization Fair
- Monday, September 9
  - First day of class







# Fraternity & Sorority Life

Did you know that fraternities and sororities have existed at the University of Denver for over 130 years? Did you know fraternity and sorority affiliated students are more likely to graduate, have higher grades, and have a higher quality of life after graduation? Did you know that Fraternity and Sorority Life at DU is a cornerstone of the 4D experience? Come learn this and so much more at our summer informational series! Registration for these events is live now and all are welcome! Register by clicking on the date that works for you.

All sessions are at 5:00 p.m. Mountain Time.

- July 31, 2024
- August 8, 2024



## **Conversations to Consider this Month:**

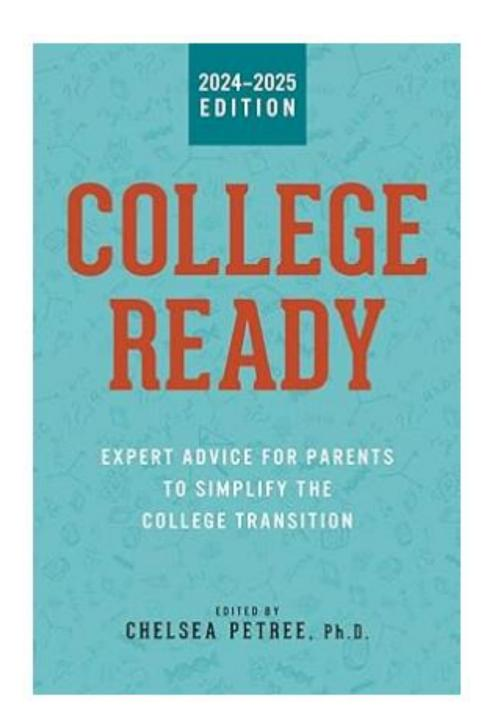
- Have you thought through your schedule and what you need to be healthy? (Sleep, food, activities, etc.)
- Do you know how to do your laundry? Do you know how much laundry detergent to use? How frequently should you wash your towels and sheets?
- How is Denver different than your hometown? What can we learn about the city before we get there? (DUSafe App will be downloaded and taught at orientation)
- How would you like me to help on move-in day?
- How can we celebrate the big move before we leave for campus?





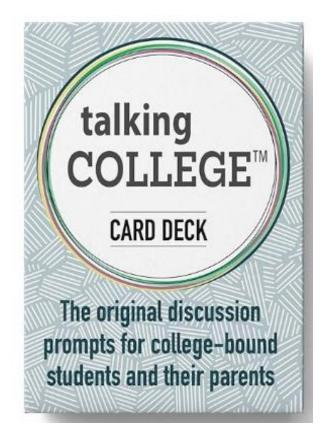
## Free Digital Download for DU Families!

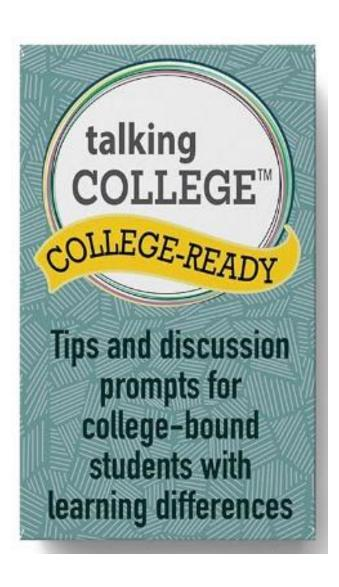
- New Student & Family Programs is excited to share this complimentary digital download of the book College Ready 2024 with you!
- College Ready 2024 provides expert advice for parents to simplify the college transition and DU families can visit the website <u>www.collegeready.guide/university-of-denver-2024</u>
- Enter the code crimson-gold to access their free digital download.
- Paper copy of the book is also available for purchase on Amazon.

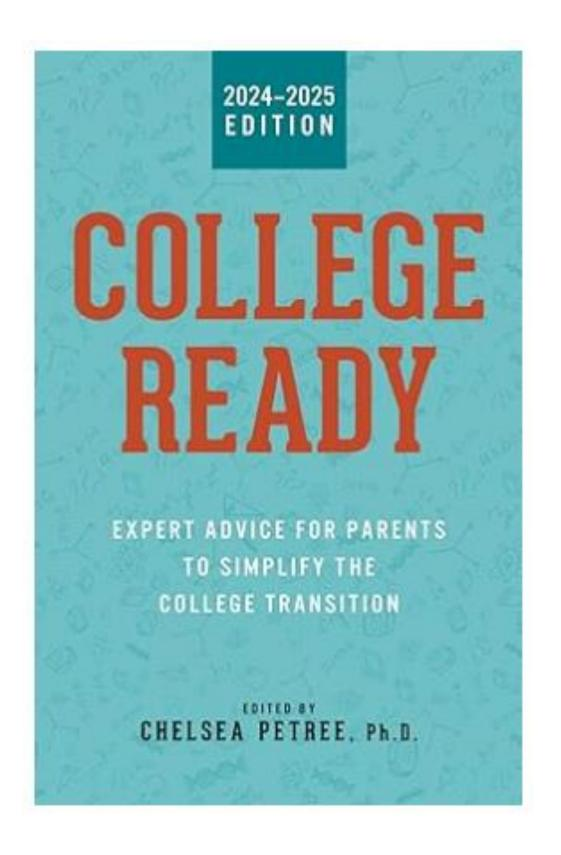




## **Other Resources:**







## **Useful Chapters:**

- Chapter 9: Is my student ready to adult?
- Chapter 10: How can I say this?
- Chapter 11: How much stuff will fit in a dorm room?
- Chapter 12: What if I cry while saying goodbye?



# Upcoming Events:

## **DU Day at the Ballpark:**

- Sunday, July 21: <u>Atlanta (Braves)</u>
- Sunday, July 21: <u>Seattle (Mariners)</u>
- Sunday, July 28: <u>Bay Area (San Francisco</u>
   <u>Giants</u>)
- Sunday, August 4: <u>Washington DC</u>
   (Nationals)
- Sunday, August 11: <u>Boston (Red Sox)</u>
- Sunday, August 11: Los Angeles (Dodgers)

- Tuesday, August 13: <u>Twin Cities</u>
   (<u>Twins</u>)
- Sunday, August 18: <u>Chicago</u>
   (Cubs)
- Sunday, August 18: <u>Dallas Fort</u>
   <u>Worth (Rangers)</u>
- Sunday, August 25: <u>New York</u> (Yankees)

Find the RSVP link in the calendar event on the DU Family Experience or in the chat.





# Future Webinars

- •Thursday, August 8 at 2pm: Involvement, Student Engagement, & Fraternity & Sorority Life
- •Thursday, September 19 at 2pm: FERPA, Family Orientation Recap, add Preview of Fall Family Engagement
- •More Information and Recordings posted here: https://studentaffairs.du.edu/new-student-family/content/du-family-webinar-series



# Questions?

Please use the Q & A feature for our facilitated

Question and Answer time.



New Student & Family Programs
UNIVERSITY OF DENVER



# Stay Connected with New Student & Family Programs!

Phone: 303-871-6080

Email: families@du.edu

"Like" or "Follow" us on Facebook! facebook.com/DUNSFP

Join the DU Family Experience!

